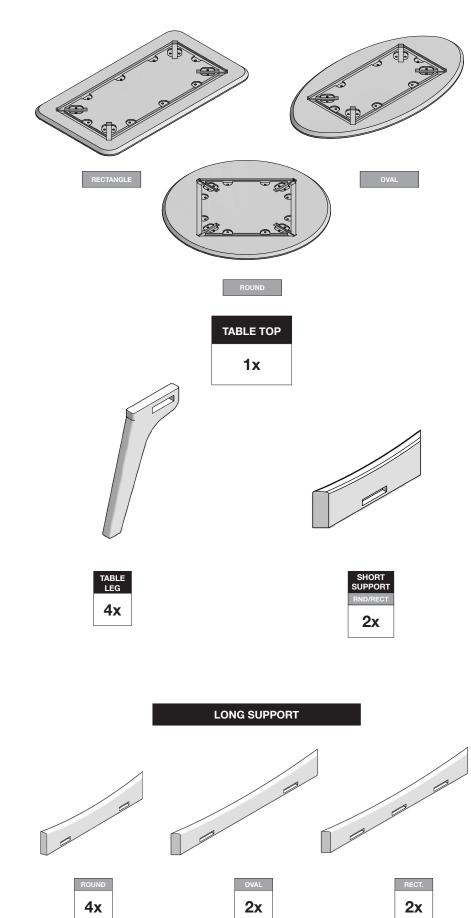
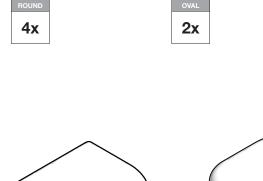
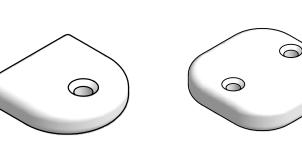
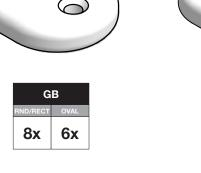
INCLUDED PARTS







4





*Bolt shown actual size

ASSEMBLY TIPS: 5 Important Points You NEED to Read

- 1. Prior to beginning assembly, please inspect and inventory the parts to make sure you have everything and that nothing was damaged during shipping. If damage has occurred, please take photos and go to lolldesigns.com/damage. Rest assured we'll get it taken care of straight away!
- To avoid scratching furniture, assemble on a clean soft surface like a blanket, carpet, or the flattened cardboard box the furniture was shipped in.
- Start all bolts by hand to ensure proper alignment and to prevent cross threading. Then using the Allen Key or Loll Tool, tighten until you feel resistance.
- Bolts should not be forced, but some components, particularly the blocks will need a bit of muscle to get them together as they are machined for a snug fit. If parts are still not going together, please send us a photo of the part you are having trouble with.

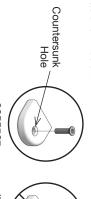
4.

မှ

ы

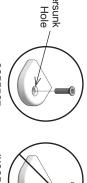
You can use a cordless screw gun if you have one and know how to use it. Set the clutch setting at low to medium torque. We do not recommend using an electric drill without a clutch to install bolts as you can easily overtighten and damage the product.

BLOCK & BOLT INSTALLATION



as shown below. Insert bolts through countersunk hole side of blocks

beginning assembly. "Tool Included" before **LOLL TOOL**



RECYCLE THE PACKAGING

"Loll Designs inspires people to appreciate the outdoors."

STRUCTIONS & PRODUCT INFO:

SATELLITE TABLE

Greg Benson - Founder/CEO

We've gone through great lengths to make as much of our packaging as possible recyclable. The cardboard box, paper wrap, filler and paper bags can all go in your recycling bin. The muslin hardware bags replaced plastic bags with the intention of reducing plastic and encouraging reuse. Loll Designs and Planet Earth thank you!

WE WANT YOU TO LOVE YOUR LOLL

For more info and visual aids, watch the assembly videos at www.lolldesigns.com/videos For product care & maintenance, visit www.lolldesigns.com/care-maintenance For further lollygagging assistance, please reach out!

+1 877-740-3387 5912 Waseca Street sales@lolldesigns.com

Duluth, Minnesota 55807



MADE IN THE USA







