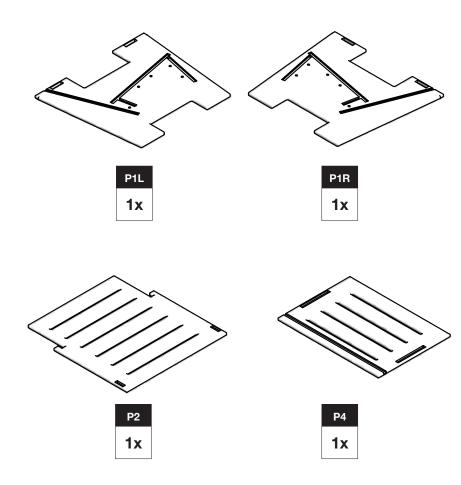
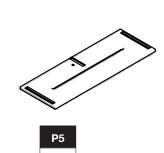
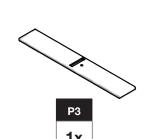
# **INCLUDED PARTS**

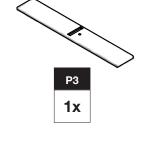


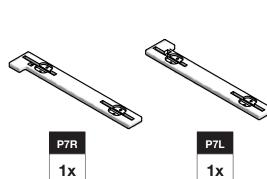


**1**x











**4**x

DMB

**4**x



**4**x











## Bolts shown <u>actual size</u>. \*\*\* Please double check the bolt size required on each step. Use of wrong bolts will result in damage of product.\*

- or the flattened cardboard box the furniture was shipped in.
- Bolts should not be forced, but some components, particularly blocks, fit snug but can

<u>5</u>1

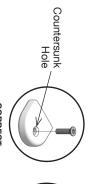
4.

ယ

ы

# **BLOCK & BOLT INSTALLATION**

Insert bolts through countersunk hole side of blocks





Prior to beginning assembly, please inspect and inventory the parts to make sure you have everything and that nothing was damaged during shipping. If damage has occurred, please take photos and go to lolldesigns.com/damage. Rest assured we'll get it taken care of straight away!

"Loll Designs inspires people to appreciate the outdoors."

ASSEMBLY IN

STRUCTIONS & PRODUCT INFO:

GO LOUNGE

Greg Benson - Founder

- If parts are still not going together, please send us a photo of the part you are having trouble with.

as shown below.



# **ASSEMBLY TIPS:** 5 Important Points You **NEED** to Read

- To avoid scratching furniture, assemble on a clean, soft surface like a blanket, carpet,
- Start all bolts by hand to ensure proper alignment and to prevent cross threading. Then using the provided tool, tighten until you feel resistance. Do not overtighten.
- still be installed without tools or excess force.

We've gone through great lengths to make as much of our packaging as possible recyclable. The cardboard box, paper wrap, filler and paper bags can all go in your recycling bin. The muslin hardware bags replaced plastic bags with the intention of reducing plastic and encouraging reuse. Loll Designs and Planet Earth thank you!

RECYCLE THE PACKAGING

For more info and visual aids, watch the assembly videos at www.lolldesigns.com/videos For product care & maintenance, visit www.lolldesigns.com/care-maintenance WE WANT YOU TO LOVE YOUR LOLL

+1 877-740-3387 For further lollygagging assistance, please reach out! sales@lolldesigns.com

Duluth, Minnesota 55807 5912 Waseca Street



MADE IN THE USA









