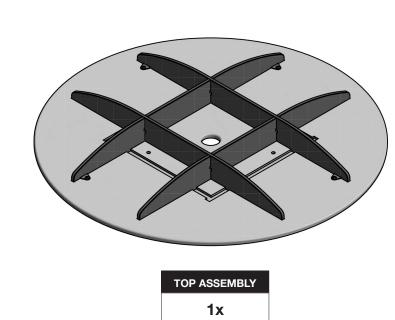
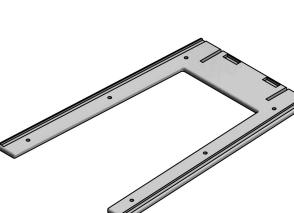
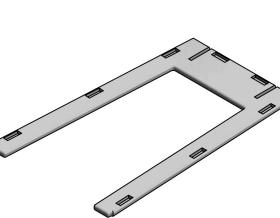
### **INCLUDED PARTS**


























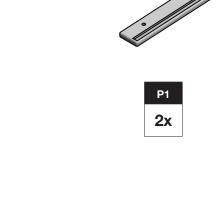














before beginning assembly. Locate the box marked "Tool Included" LOLL TOOL



### PRODUCT CARE

a garden hose and incorporating a soft bristle brush. Adding a tablespoon or two of your favorite eco-friendly soap to the wash will get everything squeaky clean. Mineral deposits left over from hard water can be removed with a solution of vinegar and water. Loll offers a cleaning kit that has everything you need for great results. Also see our cleaning video at lolldesigns.com/videos outside all year regardless of the season. It will not rot, even if left standing in water. Nonetheless, we're pretty sure your Loll furniture will get a lot of use and will at some point need cleaning. We recommend Your new Loll furniture is a no maintenance product. You'll never need to paint or stain it and it can be left

## **5 YR WARRANTY**

can easily overtighten and damage the product. All bolts come standard with a thread coating to reduce bolts loosening after assembly while still allowing removal and reuse of the bolt. Start all bolts by hand,

an electric drill with a cord and without a clutch to install bolts in inserts as you it can be removed. Use a Cordless Screw Gun if you have one and know how it. This surface is hidden after assembly so the film can remain on the block or the instructions to ensure you are aligning the proper components. If your piece of furniture requires "Blocks" for assembly one side may have protective film on

<u>to use it</u>. Set the clutch setting at medium torque. We do not recommend using

Scan for assembly tips and videos

shipped in. Components should not be unnecessarily forced together! If it seems soft surface like a blanket, carpet, or the flattened cardboard box the furniture was

\*Please read before beginning assembly!
To avoid damaging furniture perform the assembly of your Loll furniture on a clean

**ASSEMBLY TIPS** 

parts aren't fitting together you likely have something wrong and you should reread

Loll Designs strives to build long-term relationships based on confidence and trust with our customers. We sit beside, on top, and beneath the quality of our fine furniture and will make things right if you are not completely satisfied with your purchase. Loll Designs hereby guarantees that the piece will be of good quality and workmanship, free from faults and defects. Loll warrants that all components will not fail, orders the warranty is three years. under normal use, for five years from the year mark on the piece or the date of purchase. \*For commercial

Insert bolts through countersunk hole side of blocks as shown below

**BLOCK & BOLT INSTALLATION** 

be purchased from Loll for multi piece assembly jobs.

contact your Loll Sales Associate or Customer Service for support at 877.740.3387. A **Pro Tool Kit** can also www.lolldesigns.com/videos for even more information and visual aids. If you have more questions please muscle the bolt any tighter. It's virtually impossible to over tighten by hand. Watch the assembly videos at with the Allen Key, or the Loll Tool and tighten firmly until parts are drawn tight together and you can't

\*\*Please Recycle the BOX and paper packaging. The green plastic stretch wrap we use is compostable

a return is necessary. contacted with a solution to the problem. It may be helpful to save all of your packaging material in case furniture and the box it was shipped in, and email them to sales@lolldesigns.com or call Customer Service using our toll free number: 877.740.3387, ext. 1. The damage will be assessed and you will be not been damaged during shipping. If damage has occurred please take digital pictures of the damaged Sometimes accidents occur. Please inspect your Loll furniture when you receive it to make sure that it has DAMAGED PRODUCT

# We want you to love your Loll.

877-740-3387 Reach out if you need lollygagging assistance.

5912 Waseca Street | Duluth, Minnesota 55807

sales@lolldesigns.com

Countersunk

CORRECT

INCORRECT







ASSEMBLY IN STRUCTIONS & PRODUCT INFO:

FRESH AIR ROUND TABLE 38

**20**x \*Bolt shown actual size.

Loll Designs inspires people to appreciate the outdoors

