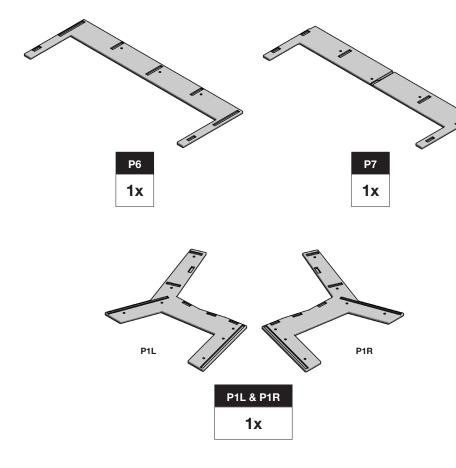
INCLUDED PARTS



P11

P8

1x

P4

P2

1x

DB

1x

GB

35x

ВВ

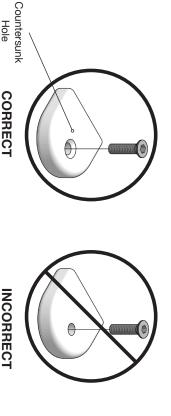
2x

ASSEMBLY TIPS

the instructions to ensure you are aligning the proper components. If your piece of furniture requires "Blocks" for assembly one side may have protective film on parts aren't fitting together you likely have something wrong and you should reread shipped in. Components should not be unnecessarily forced together! If it seems soft surface like a blanket, carpet, or the flattened cardboard box the furniture was *Please read before beginning assembly!
To avoid damaging furniture perform the assembly of your Loll furniture on a clean

can easily overtighten and damage the product. All bolts come standard with a thread coating to reduce bolts loosening after assembly while still allowing removal and reuse of the bolt. Start all bolts by hand, www.lolldesigns.com/videos for even more information and visual aids. If you have more questions please muscle the bolt any tighter. It's virtually impossible to over tighten by hand. Watch the assembly videos at with the Allen Key, or the Loll Tool and tighten firmly until parts are drawn tight together and you can't

Insert bolts through countersunk hole side of blocks as shown below.



LOLL TOOL

before beginning assembly. Locate the box marked "Tool Included"



PRODUCT CARE

a garden hose and incorporating a soft bristle brush. Adding a tablespoon or two of your favorite eco-friendly soap to the wash will get everything squeaky clean. Mineral deposits left over from hard water can be removed with a solution of vinegar and water. Loll offers a cleaning kit that has everything you need for great results. Also see our cleaning video at lolldesigns.com/videos outside all year regardless of the season. It will not rot, even if left standing in water. Nonetheless, we're pretty sure your Loll furniture will get a lot of use and will at some point need cleaning. We recommend Your new Loll furniture is a no maintenance product. You'll never need to paint or stain it and it can be left

5 YR WARRANTY

quality and workmanship, free from faults and defects. Loll warrants that all components will not fail, We sit beside, on top, and beneath the quality of our fine furniture and will make things right if you are not completely satisfied with your purchase. Loll Designs hereby guarantees that the piece will be of good DAMAGED PRODUCT orders the warranty is three years. under normal use, for five years from the year mark on the piece or the date of purchase. *For commercial Loll Designs strives to build long-term relationships based on confidence and trust with our customers.

a return is necessary.

contacted with a solution to the problem. It may be helpful to save all of your packaging material in case furniture and the box it was shipped in, and email them to sales@lolldesigns.com or call Customer Service using our toll free number: 877.740.3387, ext. 1. The damage will be assessed and you will be not been damaged during shipping. If damage has occurred please take digital pictures of the damaged Sometimes accidents occur. Please inspect your Loll furniture when you receive it to make sure that it has

We want you to love your Loll.

Reach out if you need lollygagging assistance.









ASSEMBLY IN STRUCTIONS & PRODUCT INFO:

FIRE BENCH

41x *Bolt shown actual size.

P10 | P11 | P12

1x

P9

1x

P5 **2**x

> **P**3 **2**x

oll Designs inspires people to appreciate the outdoors

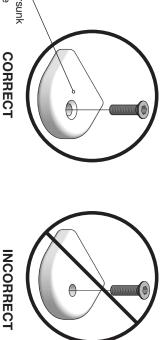
an electric drill with a cord and without a clutch to install bolts in inserts as you it can be removed. Use a Cordless Screw Gun if you have one and know how <u>to use it</u>. Set the clutch setting at medium torque. We do not recommend using This surface is hidden after assembly so the film can remain on the block or Scan for assembly

tips and videos

contact your Loll Sales Associate or Customer Service for support at 877.740.3387. A **Pro Tool Kit** can also

st-Please Recycle the BOX and paper packaging. The green plastic stretch $\,$ wrap we use is compostable.

BLOCK & BOLT INSTALLATION

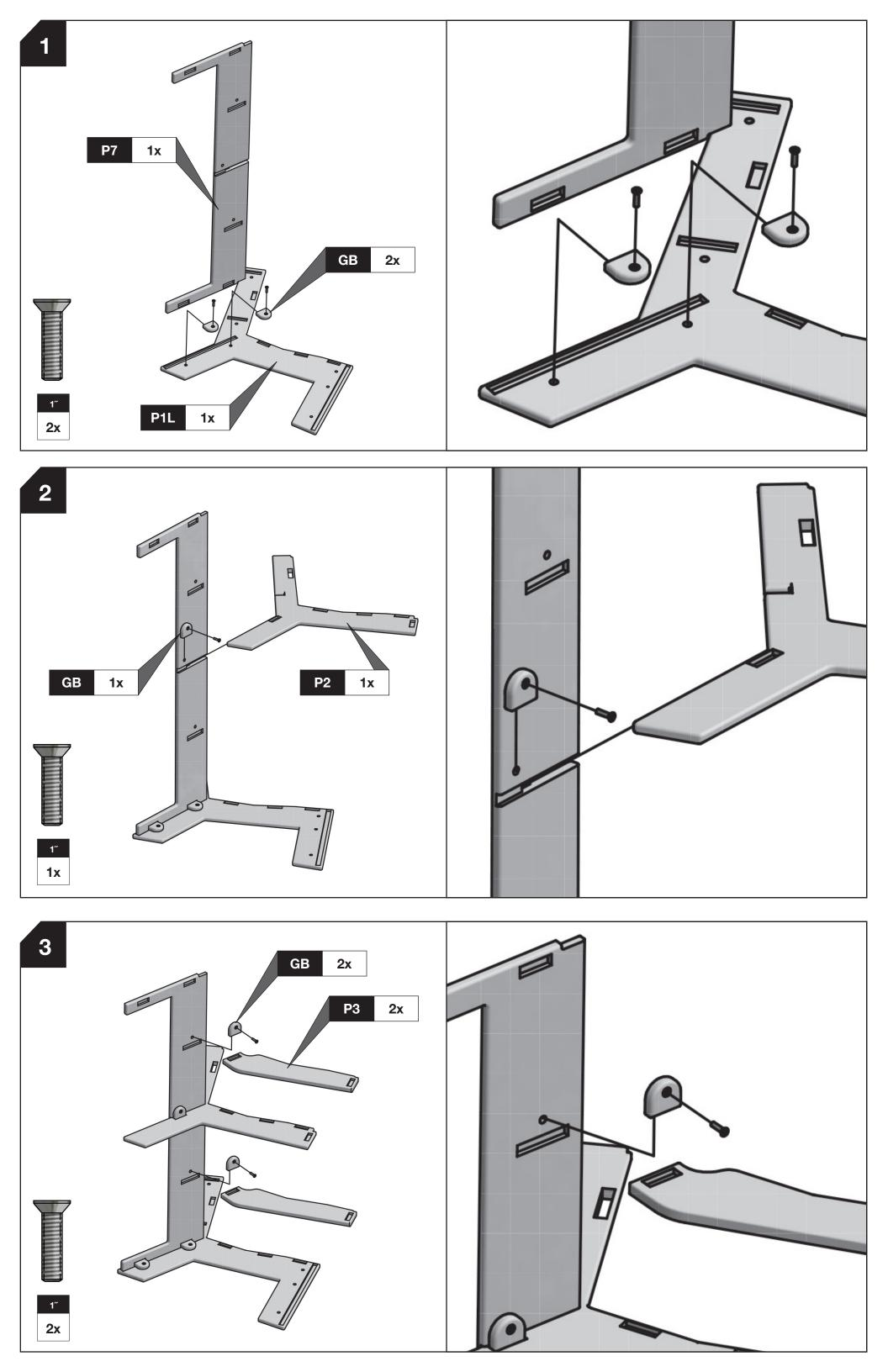


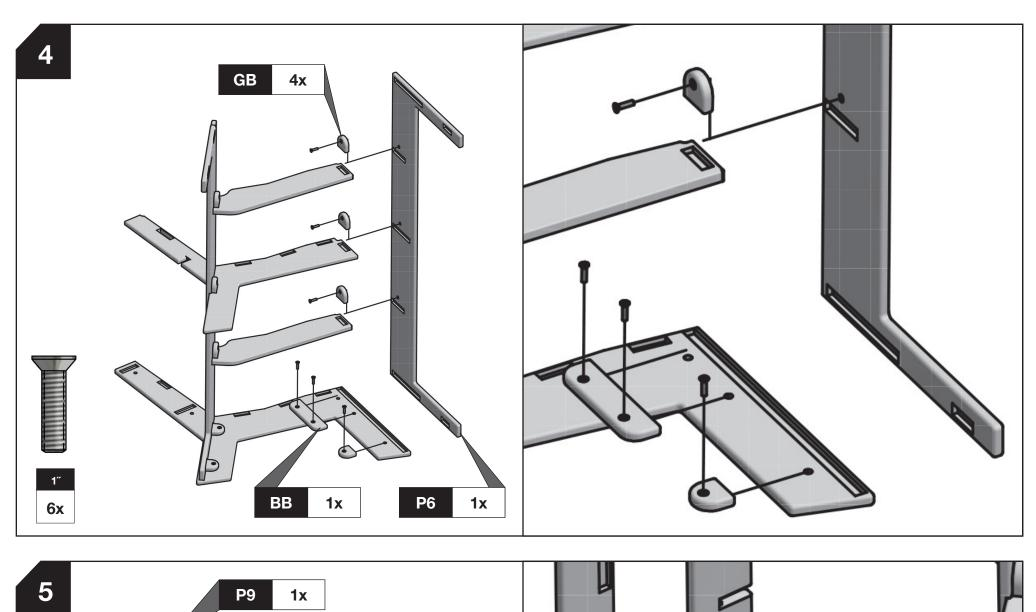


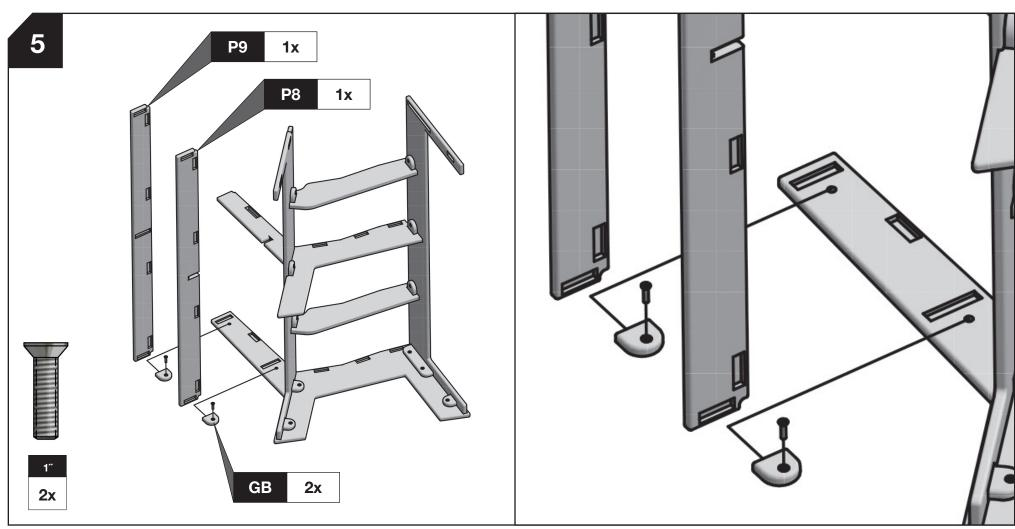
5912 Waseca Street | Duluth, Minnesota 55807 sales@lolldesigns.com

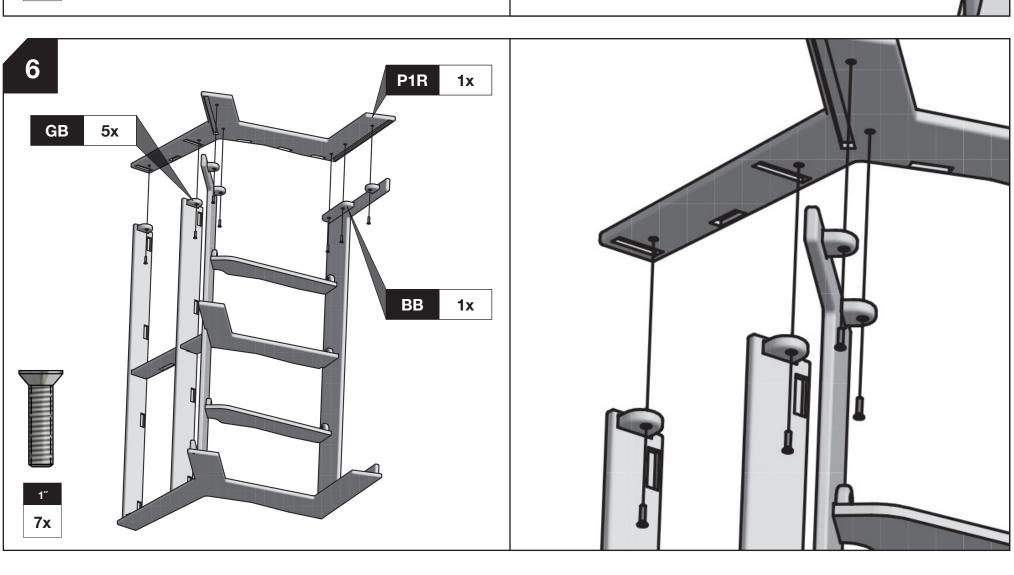


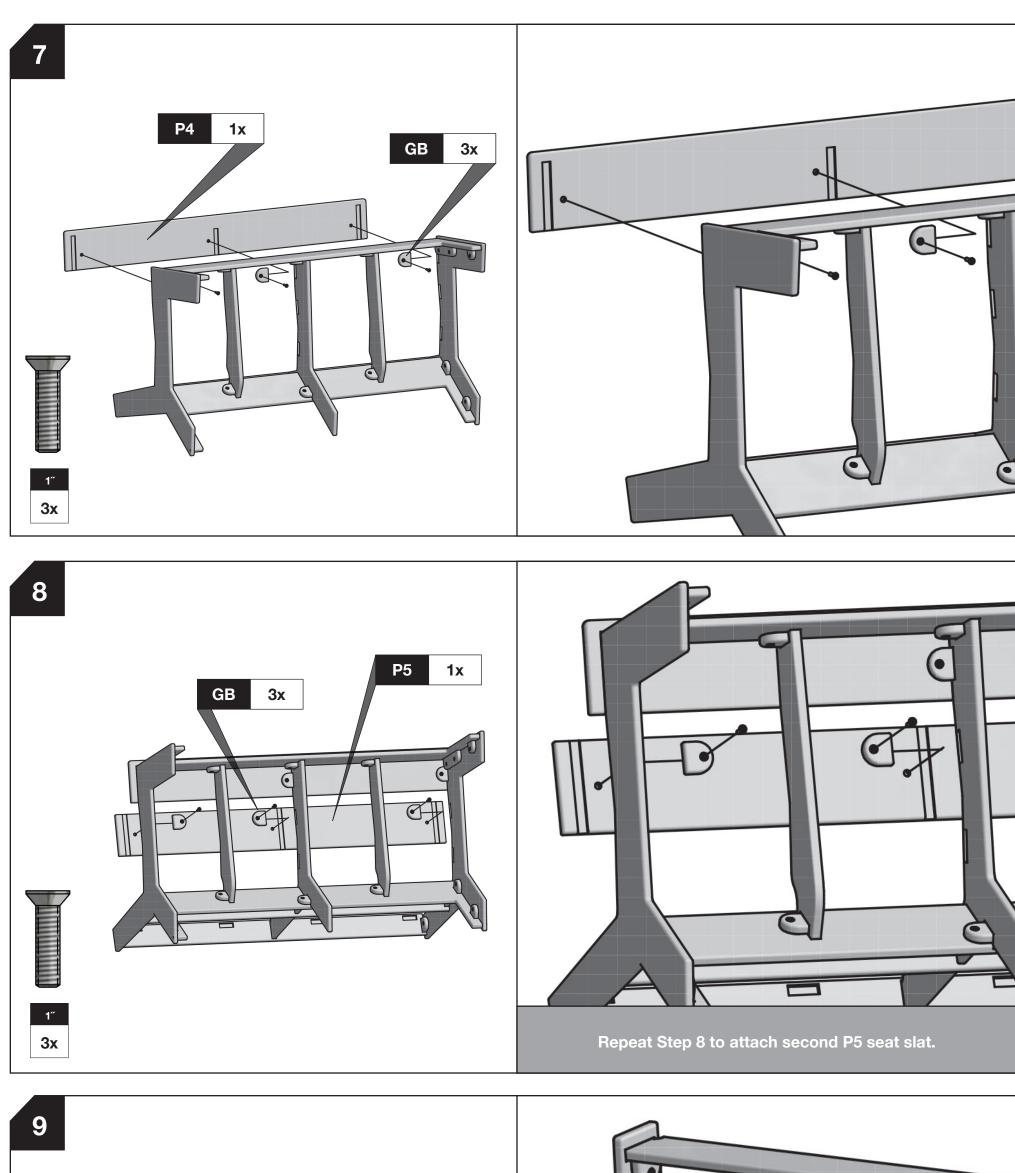


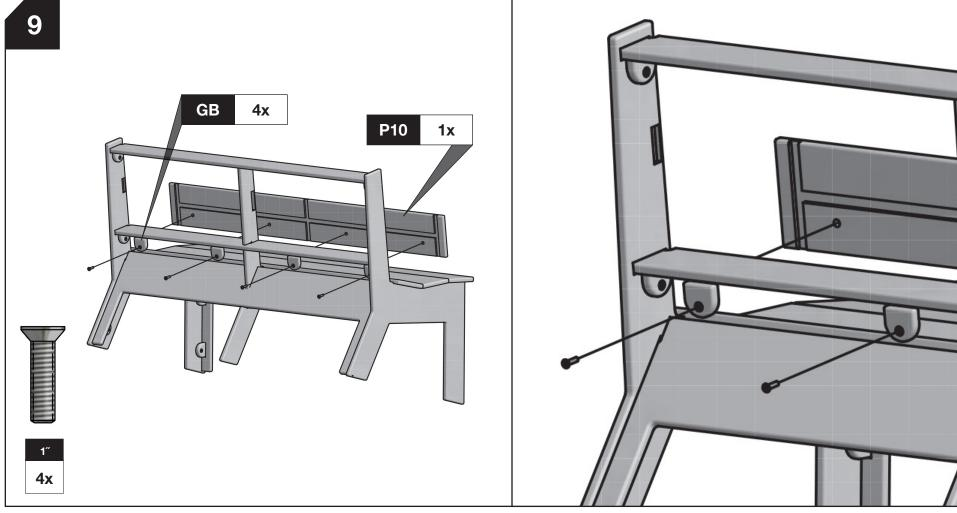


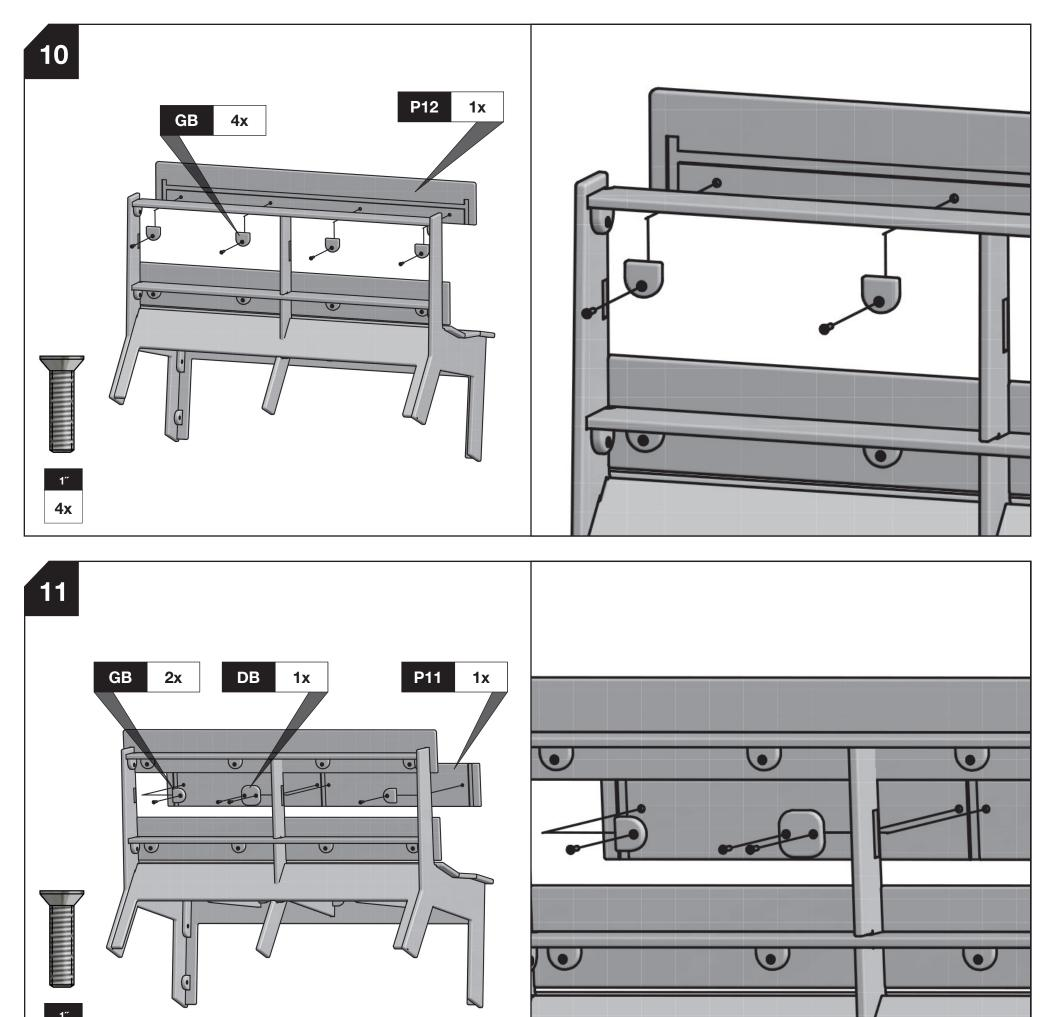












x